Table of Contents

OnPoint Course Manager (OPCM)

10.0 Reports

	_		
10.1	Users &	Groups	10-5
	10.1.1	Manager List	10-58
	10.1.2	Scheduled Activities	10-59
	10.1.3	User/Learner List	10-60
	10.1.4	User/Learner List by Last CV Login	10-61
10.2	Content		10-22
	10.2.1	Asset List Report	10-23
	10.2.2	Course List Report	10-24
	10.2.3	Course Progress Report	10-26
	10.2.4	Page List Report	10-29
	10.2.5	Topic List Report	
10.3	Assessn	nents	10-31
	10.3.1	Course Assessment Results	10-32
	10.3.2	Test Questions Report	10-33
	10.3.3	Questions by Category	10-35
	10.3.4	Tests List	
	10.3.5	Test Scores by Course	10-38
	10.3.6	Test Scores by Group	10-39
10.4	Skills 10	0-40	
	10.4.1	Skills List	10-42
	10.4.2	Skill Profiles List	10-43
10.5	Perform	ance	10-50
	10.5.1	Performance List	10-51
10.6	Events.		10-58
	10.6.1	Event List All	10-58
	10.6.2	Fvent List Future	10-59

10.1 Users & Groups: Reports

The **Users & Groups: Reports** drop-down selection provides several pre-designed reports of Users & Groups stored in your Course Manager repository. Reports are listed alphabetically by Report Name. Click on the Report Name to select the report you wish to view. The following is a list of the Users & Groups: Reports and their associated contents. Additional Reports created as jsp's or custom reports purchased from OnPoint can be added to this list using the Manage Reports function under the Administration menu (see Section 9 of this Course Manager documentation).

REPORTS						
User & Group Reports						
Report	Description					
Manager List	List of defined managers (site administrators, content administrators, course coordinators and event managers)					
Scheduled Activities	List of scheduled activities sorted by due date					
User/Learner List	List of defined users and learners					
User/Learner List By Last CV Login	List of defined users and learners sorted by their last CV login date and time					

Figure 10-1 - Users & Groups: Reports List

10.1.1 Manager List Report

This report is a listing of all defined managers for your OnPoint system including all Root Administrators, Site Administrators, Content Administrators, Course Coordinators and Event Managers (see Figure 10-2 below), presented in alphabetical order by Manager Name.

e-Learning Manager List OnPoint Online Training Site March 9, 2005 - 1:36 PM						
Name	Title	Email	Role	Last CM Login	Status	
Admin, Katherine		admin@onpointlearning.com	Root Administrator	January 28, 2005 1:43 PM	Active	
Administrator, OnPoint	System Administrator	admin2@onpointdigital.com	Site Administrator	February 7, 2005 11:28 AM	Active	
Administrator, OnPoint	System Administrator	admin2@onpointdigital.com	Site Administrator	February 7, 2005 11:28 AM	Active	
Administrator, OnPoint	System Administrator	admin2@onpointdigital.com	Site Administrator	February 7, 2005 11:28 AM	Active	
Administrator, OnPoint	System Administrator	admin2@onpointdigital.com	Site Administrator	February 7, 2005 11:28 AM	Active	
5 item(s) listed		.I		Trans		

Figure 10-2 – Users & Groups: Manager List Report

10.1.2 Scheduled Activities List

This report is a listing of all defined Activities for your OnPoint system sorted by the "Date Due" field (see Figure 10-3 below).

Scheduled Activities OnPoint Online Training Site March 9, 2005 - 1:43 PM					
Activity Name Type Due Date					
Complete New Hire Package	Required				
Attend FTS Hands On Lab	Required	October 1, 2002 10:00 AM			
Complete PW-4000 Tutorial Course	Required	May 30, 2003 12:00 AM			
Attend Addy Awards Banquet	Recommended	February 15, 2004 7:00 PM			
Complete 1st Year Associate Probation Period	Recommended	March 19, 2004 9:00 AM			

Figure 10-3 - Users & Groups: Activity List Report

10.1.3 User/Learner List Report

This report is a listing of all defined Users in your OnPoint system, sorted alphabetically by User Name (see Figure 10-4 below).

User / Learner List OnPoint Digital, Inc. March 24, 2005 - 6:14 PM						
User Name	Organization	Title	Email	Role	Last CV Login	
Aaaaa, Sudhakar	OnPoint Training Site		sudhakarr@tarangtech.com	User		
Ackerman, Craig	Tellermate USA	US Channel Manager	ackerman@tellermate-us.com	User	February 24, 2005 8:57 PM	
Alva, arun	Tarangtech.com		sam.alva@tarangtech.com	User	March 18, 2005 7:12 AM	
Andolsek, Sara	Planet Management Consulting, Inc.	Account Executive	sandolsek@planetmgmt.com	User	February 7, 2005 11:24 AM	
Babcock, Terri	Sundt Construction	Knowledge Management Specialist	tababcock@sundt.com	User		
Barcus, Sam	NewLeaf Partners, Inc.	Principal	sbarcus@newleafpartners.com	User	August 30, 2004 1:48 PM	
Bellerjeau, Rick	Tellermate USA	VP of Channel Sales	rick.bellerjeau@tellermate-us.com	User	June 1, 2004 4:04 PM	
Brown, Kyle			kylebrown@medesign.tv	Learner	August 9, 2004 3:33 PM	

Figure 10-4 – Users & Groups: User/Learner List Report

Documentation & Help Guide OnPoint Learning Suite – Course Manager Version 2.X

10.1.4 User/Learner List by Last CV Login

This report is a listing of all defined Users in your OnPoint system sorted by most recent Content Viewer login date (see Figure 10-5 below).

User/Learner List - Last CV Login OnPoint Digital, Inc. March 24, 2005 - 6:22 PM							
User Name	Last CV Login	Organization	Title	Email	Role		
Scheidt, Kathy	March 24, 2005 8:25 AM	The Methodist Hospitals, Inc.	Epic Training Coordinator	kscheidt@methodisthospitals.org	User		
Stewart, George	March 23, 2005 1:42 PM	Main Sail Deploy	VP, Product Marketing	g.stewart@msdeploy.com	User		
Gadd, Robert	March 22, 2005 11:55 AM	OnPoint Digital, Inc.	President	rgadd@onpointdigital.com	User		
Guest, Katherine	March 22, 2005 10:24 AM	OnPoint Digital, Inc.	Vice President, Sales & Marketing	kguest@onpointlearning.com	User		

Figure 10-5 – Users & Groups: User/Learner Last CV Login Report

10.2 Content: Reports

The Content: Reports feature provides several pre-designed reports of Content stored in your Course Manager repository. All reports are designed as Java Server Pages or "JSPs" and are run against the database when selected by an Administrative-level user in Course Manager. New reports that are required by a Customer need to be programmed as JSPs and then added to Course Manager using the Administration: Reports function. Please contact OnPoint's Support Team for more information on creating custom reports for your enterprise.

10.2.1 Asset List Report

This summary level report provides a summary of all of the Assets currently defined and managed within Course Manager. The report opens in a new window when requested and can be printed using your web browser's print function (see Figure 10-6 below).




Figure 10-6 - Sample Assets List Report

10.2.2 Course List Report

This summary level report provides a summary of all of the Courses currently defined and managed within Course Manager. The report opens in a new window when requested and can be printed using your web browser's print function (see Figure 10-7 below).

Courses List OnPoint Online Training Site March 9, 2005 - 4:46 PM						
Name	Category	Require Approval	Published	Status		
A History of Flight	Smithsonian	Y	N	Active		
Action Item Install QuickTime	General (Everyone)	Y	N	Active		
Action Items - Install Quicktime 7.0	Tellermate	N	N	Active		
ahda	Shootout Content	N	N	Active		

Figure 10-7 - Sample Courses List Report

10.2.3 Course Progress Report

This summary level report details the completion status for each user/learner assigned to any existing Course currently defined and managed within Course Manager. The report opens in a new window when requested and can be printed using your web browser's print function (see Figures 10-8 A & B below).




Figure 10-8A – Sample Course Progress Report – Screen One

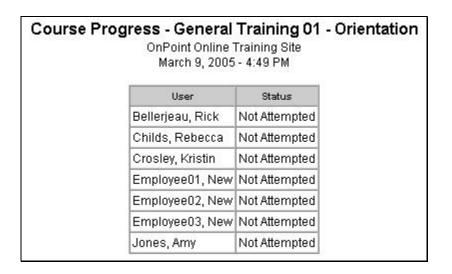


Figure 10-8B - Sample Course Progress Report - Screen Two

10.2.4 Page List Report

This summary level report provides a summary of all of the Pages currently defined and managed within Course Manager. The report opens in a new window when requested and can be printed using your web browser's print function (see Figures 10-9 A & B below).




Figure 10-9A - Sample Pages List Report

10.2.5 Topic List Report

This summary level report provides a summary of all of the Topics currently defined and managed within Course Manager. The report opens in a new window when requested and can be printed using your web browser's print function (see Figure 10-10 below).

	OnP	se Manager Topics oint Online Training Site arch 9, 2005 - 4:51 PM	
Name	Category	Description	Status
1 - ADP Basics	ADP	Introductory topic covering the basics of using Reflections to access ADP at Lithia Motors	Active
1 - Gain a Commitment	Sales Basics		Active
1 - Overview	Tellermate	TY1 Overview	Active
1 - The Time Challenge	Time Management		Active

Figure 10-10 - Sample Topic List Report

10.3 Assessments: Reports

The **Assessments: Reports** feature provides several pre-designed reports of Assessments stored in your Course Manager repository. Reports are listed alphabetically by Report Name. Click on the Report Name to select the report you desire. The following is a list of the Assessments Reports and their associated contents. Additional Reports can be created using the Reports function under Administration.

10.3.1 Course Assessment Results

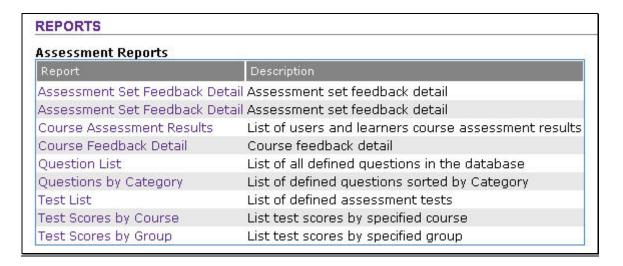


Figure 10-11A - Assessments: Course Assessment Selection




Figure 10-12B - Assessments: Course Assessment Results

10.3.2 Test Questions Report

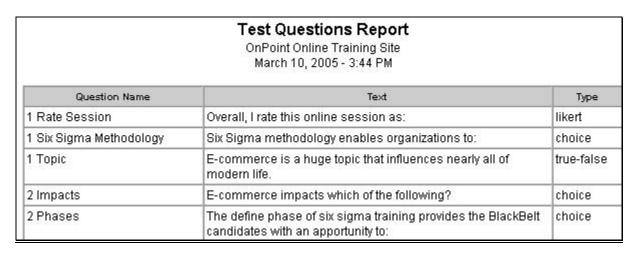
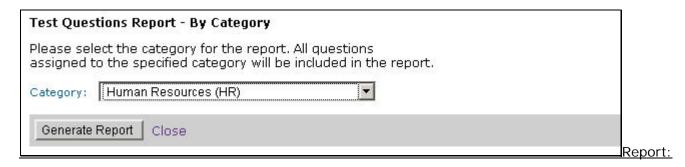


Figure 10-13 – Assessments: Test Questions Report



10.3.3 Questions by Category

Select the desired Category from the pull-down list. Click the Generate Report button to create the report.

Figure 10-14A – Assessments: Questions by Category Selection

Test Questions Report - By Category OnPoint Online Training Site March 10, 2005 - 4:25 PM						
Category	Question Name	Question Text	Answer Type			
Human Resources - FMLA	Accrued vacation	The employee must use any accrued vacation as part of the leave, which would run concurrently.	true-false			
Human Resources - FMLA	Acronym FMLA	What does the acronym FMLA stand for?	choice			
Human Resources - FMLA	Authorization	The only position at a store that has authorization to deny or grant an FMLA leave is the GM.	true-false			

Figure 10-14B – Assessments: Questions by Category Results

10.3.4 Tests List

Tests List Report OnPoint Online Training Site March 10, 2005 - 4:14 PM					
Test Name	Description	Passing Score			
ADP Login	Using the ADP Reflections Program	70			
AMS-SAP Evaluation Form	Evaluation Form to be completed by Participant	0			
ATS Sample Test	This is a fun test for fun people who can type	75			
Certification Bronze 2003		70			
Contractors Warehouse		70			
CVS EMB Project Fiber Option Test	This assessment tests a field service engineer's basic knowledge of fiber equipment installations for CVS/pharmacy locations.	70			

Figure 10-15 – Assessments: Tests List Report

10.3.5 Test Scores by Course

Select the desired Course from the pull-down list. Click the Generate Report button to create the report.

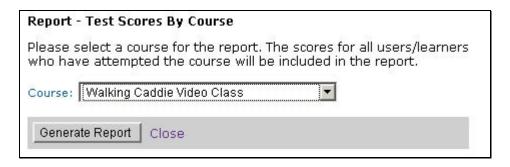


Figure 10-16A – Assessments: Test Scores by Course Selection

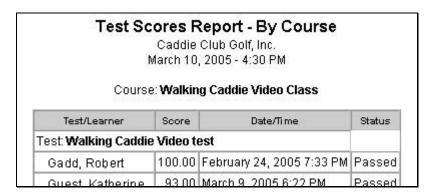


Figure 10-16B – Assessments: Test Scores by Course Results

10.3.6 Test Scores by Group

Select the desired Group from the pull-down list. Click the Generate Report button to create the report. You may optionally limit the report to a specified Date Range by entering a Start and End date parameter; a calendar link is provided for your convenience. You may also choose the email the resulting report to a specified email address. If no email address is entered, no email will be generated or sent.

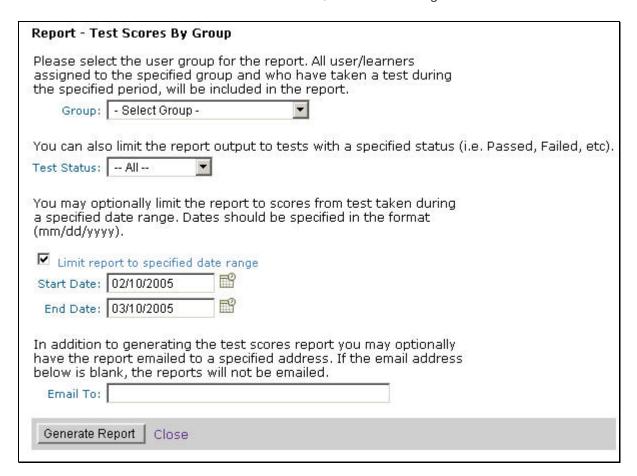


Figure 10-17A- Assessments: Test Scores by Group Selection

Documentation & Help Guide OnPoint Learning Suite – Course Manager Version 2.X

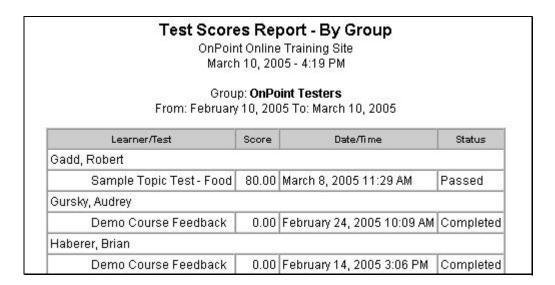


Figure 10-17B- Assessments: Test Scores by Group Results

10.4 Skills: Reports

The **Skills: Reports** feature provides several pre-designed reports of Skills stored in your Course Manager repository. Reports are listed alphabetically by Report Name. Click on the Report Name to select the report you desire.

All reports are designed as Java Server Pages or "JSPs" and are run against the database when selected by an Administrator. New reports that are required by a Customer need to be programmed as JSPs and then added to Course Manager using the Administration: Reports function.

10.4.1 Skills List

OnPoint Skills OnPoint Online Training Site March 11, 2005 - 9:45 AM							
Name	Description	Category	Skill Type	Status			
Attend Acme New Hire Orientation	Attend Acme New Hire Orientation	Acme Associates	event	Active			
Complete Vendor Training for NGPS Platform	Attend and gain a certificate of completion for Vendor Training for NGPS platform.	Field Services	activity	Active			
CW Intro Course		Contractors Warehouse	course	Active			

Figure 10-18 - Skills: Skills List Report

OnPoint Skill Sets OnPoint Online Training Site March 11, 2005 - 9:47 AM						
Name	Description	Category	Status			
1st Year Acme Associate Responsibilities	1st Year Acme Associate Responsibilities	Acme Associates	Active			
Cash Register/POS Systems Support (T-33)	Cash Register/POS Systems Support	Field Services	Active			
Database Manager		ME Design	Active			

Figure 10-19 - Skills: Skill Set List Report

10.4.2 Skill Profiles List

Name

Field Service

Field Service

Field Service

Manager

Windows

Installer Repackaging Specialist 16 item(s) listed

Engineer Level I

Engineer Level

OnPoint Skill Profiles OnPoint Digital, Inc. April 1, 2005 - 9:47 AM Description Category Status Encompasses the necessary skills needed for a Level I Field Service Engineering resource at Acme Corporation. Prereq: Acme Associate. Encompasses the necessary skills needed for a Level II Field Technical Services resource for CVS pharmacies. Prereq: FTS Technician Level I. Encompasses the necessary skills needed for a Field Services Manager Field Services Active

DesktopEngineer.com | Active

Figure 10-20 - Skills: Skill Profile List Report

resource for CVS pharmacies. Prereq: FTS Technician Levels I and II.

10.5 Performance: Reports

10.6 Events: Reports

The **Events: Reports** feature provides several pre-designed reports of Events stored in your Course Manager repository. Reports are listed alphabetically by Report Name. Click on the Report Name to select the report you desire. The following is a list of the Events Reports and their associated contents. Additional Reports can be created using the Reports function under Administration.

10.6.1 Event List All

A list of all past and future events, sorted by Start Date and Time (see Figure 10-21 below).

OnPoint Event List November 2, 2003 - 1:07 PM								
Name	Start	End	Timezone	Require Registration	Require Approval	URL		
QuickTime Tutorial	November 21, 2002 2:00 PM	November 21, 2002 4:00 PM	Eastern US	Y	N			
VOIP Install Intro	November 29, 2002 12:00 PM	November 29, 2002 2:00 PM	Eastern US	Y	Y			
Acme CEO Remarks to All Employees	December 15, 2002 6:00 PM	December 15, 2002 9:00 PM	Mountain US	N	N			
My Jabber-Enabled Event	December 15, 2002 8:00 AM	December 15, 2002 12:00 PM	Eastern US	Y	Y	http://stage.onpointdigital.com/assets/movie.mov		
Holiday Party	December 16, 2002 7:00 PM	December 16, 2002 11:00 PM	Eastern US	Υ	Y			

Figure 10-21 - Events: Reports - Event List Report

10.6.2 Report: Event List Future

A list of all future events, sorted by Start Date and Time (see Figure 10-22 below).

OnPoint Event List November 2, 2003 - 1:08 PM										
Name:	Start	End	Timezone	Require Registration	Require Approval	URL				
Staff Lunch & Learn - November	November 19, 2003 12:00 PM	November 19, 2003 1:00 PM	Eastern US	Y	N					
NGPS Hands-On Training Lab - NE-11-8	November 25, 2003 9:00 AM	November 28, 2003 2:00 PM	Eastern US	Y	Υ					
T-33 POS Hands-On Training Lab - NE-12-5	December 5, 2003 9:00 AM	December 5, 2003 5:00 PM	Eastern US	Y	Υ					
3 item(s) listed	'	Animara -	1							

Figure 10-22 - Events: Event List Future Report